

XTREME BAR

61033

XTREME SERIES BAR
20" STREET LEGAL LIGHT BAR
DRIVING + FOG + STROBE

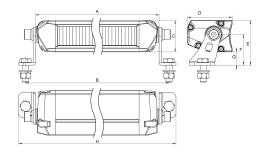
WHAT'S INCLUDED:

- 1 X Light Bars
- Side and Bottom Mount Brackets & Hardware
- 1 X Wiring Harness (SKU# 83003)
- 1 X Switch Panel (SKU# 83201)

FEATURES & SPECIFICATIONS:

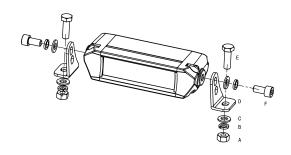
- LIGHT OUTPUT: 7300 Lumens (Per Light)
- POWER:144W @ 13.6V DC
- CURRENT: 10.6A @ 13.6V DC
- VOLTAGE: 10 36V DC
- DIMENSION: 1.6" x 20.1" x 2.3"
- BEAM PATTERN:

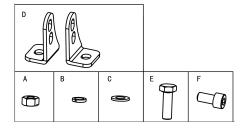
Driving Beam (SAE J581) Fog Light (SAE J583) Strobe (3 Flash Patterns)

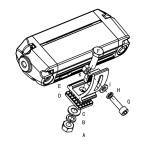


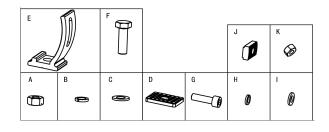
A - 20.24" B - 21.26" C - 1.61" D - 2.28" E - 2.29" F - 1.57" G - 0.68" H - 21.97"

MOUNTING BRACKET INSTALL INSTRUCTION

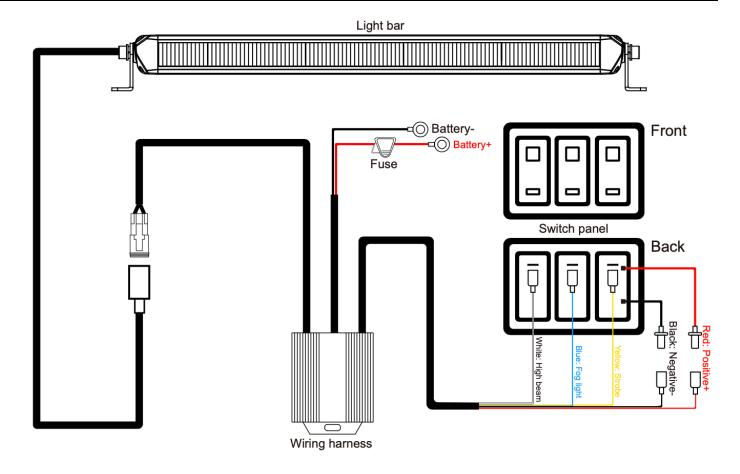








SKU# 61033 INSTALL MANUAL 1 WWW.ARC.LIGHTING



- 1. Determine suitable mounting locations to install the LED light bars, wiring harness and switch panel. Once all mounting locations are confirmed, connect the wires as shown above. Proper insulation at connections is required.
- 2. Connect positive and negative wire properly. Press the switch buttons to test if each mode is functioning properly.
- 3. Adjust the light to the desired angle and then secure by tightening all mounting screws.
- 4. There are 3 flash patterns available: Triple, Double Quick and Double Slow. You can switch to a different strobe pattern by turning the strobe switch on and off with an interval of at least 2 seconds.

SKU# 61033 INSTALL MANUAL 2 WWW.ARC.LIGHTING